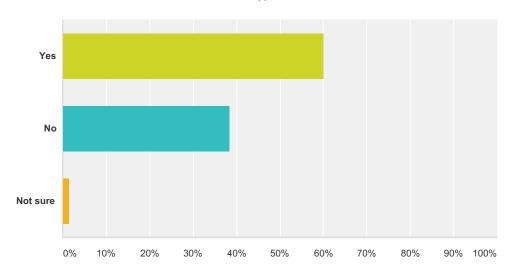
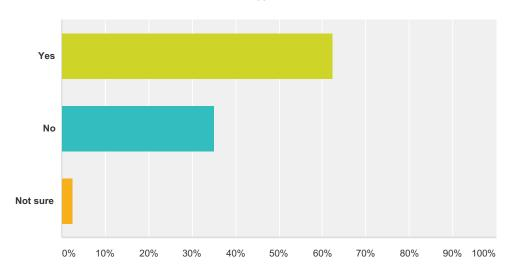
Q1 Do you pay for cable or satellite television (such as Comcast, DirectTV, Dish, Time Warner Cable or Verizon FiOS)?



Answer Choices	Responses	
Yes	60.20%	298
No	38.38%	190
Not sure	1.41%	7
Total		495

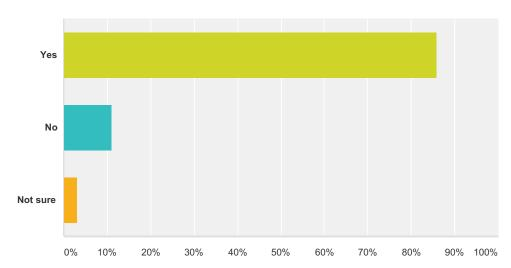
Q2 Do you have a set-top box (such as a cable box, digital converter, or digital cable box) from your cable or satellite television provider?





Answer Choices	Responses
Yes	62.42% 309
No	35.15 % 174
Not sure	2.42% 12
Total	495

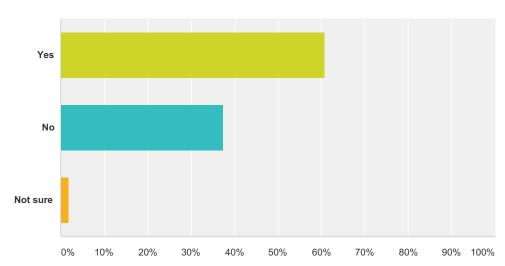
Q3 Does your gaming console (such as a Xbox, Wii, Playstation, etc.) connect to the Internet?



Answer Choices	Responses	
Yes	85.86%	425
No	11.11%	55
Not sure	3.03%	15
Total		495

Q4 Do you watch television, movies, or videos using your gaming console?

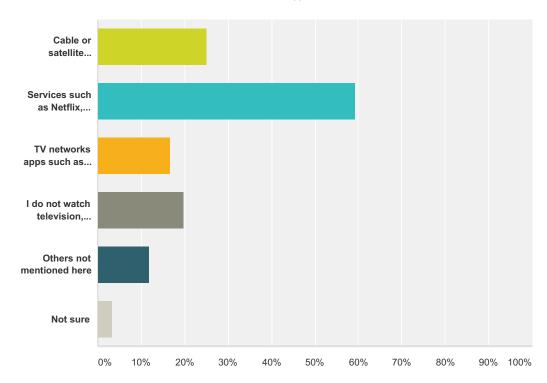




Answer Choices	Responses	
Yes	60.81%	301
No	37.37%	185
Not sure	1.82%	9
Total		495

Q5 Consumers have lots of choices to watch television, movies, or videos, on a gaming console. Which of the following do you tend to use the most?

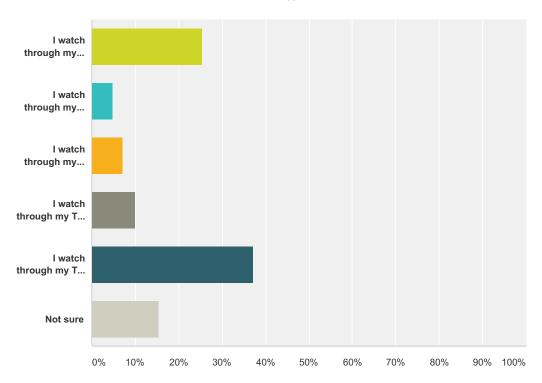




Answer Choices		Responses	
Cable or satellite provider apps such as Xfinity app, Verizon FiOS app, or DirectTV	25.05%	124	
Services such as Netflix, Hulu or other content aggregators	59.39%	294	
TV networks apps such as NBC, HBO, History Channel)	16.77%	83	
I do not watch television, movies, or videos on my gaming console	19.80%	98	
Others not mentioned here	11.92%	59	
Not sure	3.43%	17	
tal Respondents: 495			

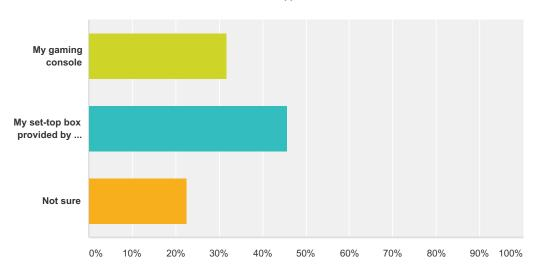
Q6 When it comes to your television, movie, or video viewership habits in a typical week, which of the following best describes how you watch?





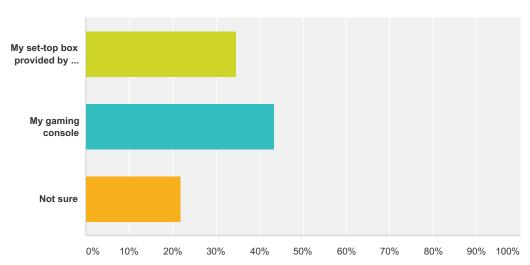
Answer Choices		Responses	
I watch through my gaming console much more than my TV provider's set-top box	25.45%	126	
I watch through my gaming console somewhat more than my TV provider's set-top box	4.85%	24	
I watch through my gaming console and my TV provider's set-top box about the same	7.07%	35	
I watch through my TV provider's set-top box somewhat more than my gaming console	10.10%	50	
I watch through my TV provider's set-top box much more than my gaming console	37.17%	184	
Not sure	15.35%	76	
al		495	

Q7 Which of the following provides a more reliable way to watch your favorite TV programs?



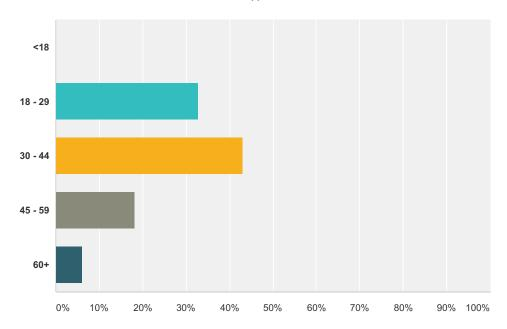
Answer Choices	Responses
My gaming console	31.72% 15
My set-top box provided by my cable company	45.66% 22
Not sure	22.63% 11
Total	49

Q8 Which of the following provides a more reliable way to watch your favorite movies?



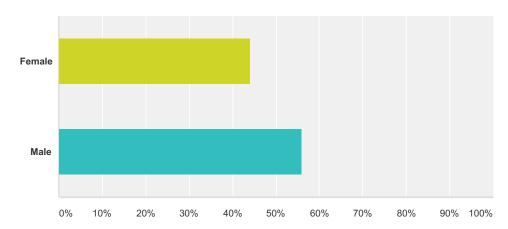
Answer Choices	Responses
My set-top box provided by my cable company	34.75 % 177
My gaming console	43.43% 21
Not sure	21.82% 108
Total	49:

Q9 Age



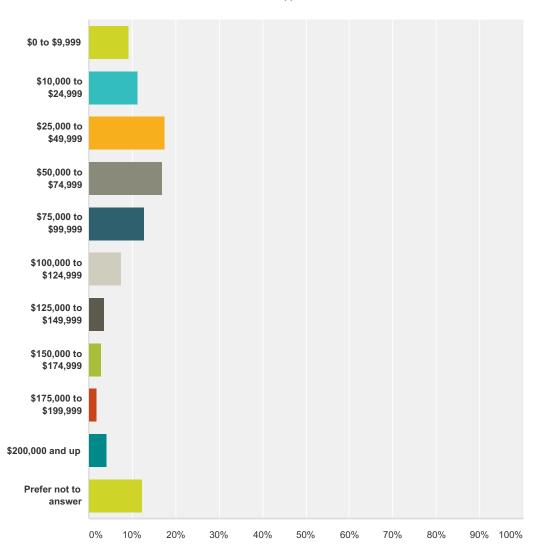
Answer Choices	Responses	
<18	0.00%	0
18 - 29	32.73%	162
30 - 44	43.03%	213
45 - 59	18.18%	90
60+	6.06%	30
Total		495

Q10 What is your gender?



Answer Choices	Responses	
Female	44.04%	218
Male	55.96%	277
Total		495

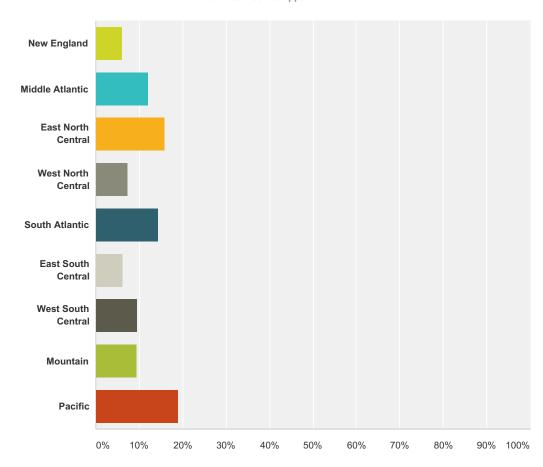
Q11 How much total combined money did all members of your HOUSEHOLD earn last year?



Answer Choices	Responses	
\$0 to \$9,999	9.09%	45
\$10,000 to \$24,999	11.31%	56
\$25,000 to \$49,999	17.58%	87
\$50,000 to \$74,999	16.97%	84
\$75,000 to \$99,999	12.73%	63
\$100,000 to \$124,999	7.47%	37
\$125,000 to \$149,999	3.64%	18
\$150,000 to \$174,999	2.83%	14

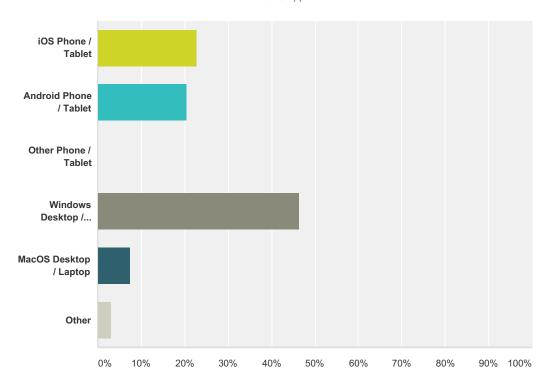
\$175,000 to \$199,999	1.82%	9
\$200,000 and up	4.24%	21
Prefer not to answer	12.32%	61
Total		495

Q12 US Region



Answer Choices	Responses	
New England	5.98%	29
Middle Atlantic	12.16%	59
East North Central	15.88%	77
West North Central	7.22%	35
South Atlantic	14.43%	70
East South Central	6.19%	30
West South Central	9.69%	47
Mountain	9.48%	46
Pacific	18.97%	92
Total		485

Q13 Device Types



Answer Choices	Responses	
iOS Phone / Tablet	22.83%	113
Android Phone / Tablet	20.40%	101
Other Phone / Tablet	0.00%	0
Windows Desktop / Laptop	46.26%	229
MacOS Desktop / Laptop	7.47%	37
Other	3.03%	15
Total		495